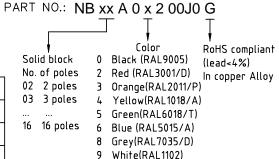


N=Number of pole	S
Dim $A = N \times 7.5 - 1.0$	
Dim $B = Nx7.5 + 0.7$	
Dim $C = (N-1) \times 7.5$	

 $Dim D = (N = 1) \times 7.5 \pm 5.7$ 

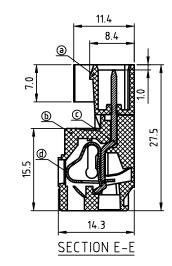
וווט – ווווט – ווווט											
POLES	Dim A	Dim B	Dim C	Dim D							
2-6p	±0.20	±0.20	±0.10	±0.10							
7-12p	±0.30	±0.30	±0.20	±0.20							
13-16 <sub>D</sub>	±0.40	±0.40	±0.30	±0.30							



C Green(RAL6018/U)



## Dim B 5.70 Dim A



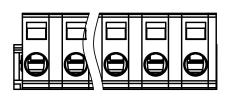
## Material:

- ●Item(a)Top body: Thermoplastic (UL94 V-0)
- ●Item(b)Bottom body: Thermoplastic (UL94 V-0)
- ●ItemでMale contact pin: Brass Tin plated
- ●Item Spring clamp: Stainless steel
- Item(e)Pad board:Thermoplastic (UL94V-0)
- Item(f)Terminal cover:Thermoplastic (UL94V-0)

## Electrical cULus

- ●Voltage rating: 300V
- ●Current rating: 8A
- ●Wire range:
- Solid wire(AWG): 12-28
- ●Stranded wire(AWG): 12-28
- ●Wire strip length: 8-9mm
- ●Withstanding Voltage: 1.6KV
- ●Operating temperature: -40°C to +115°C
- Safety Approval:

mat'l. code					surface ,tolerance					pro	jecti	ion	product family											
						ASME Y14.5 ASME Y14.5						l' 4	` <b>⊕</b> ←		TERMINAL BLOCK									
Itr	ecr	no	dr	date	е	tolerances unless otherwise specified							<i>7</i> \	7	title									
						angl	٩٥		X.±	0.5		MM		_	т	ERMI	NAL	BLOC	K					
							—.⊆		X.X±0.3					SPR	SPRING CLAMP.PLUGGABLE PLUG.MALE CONNEC							TOR		
						X*±	1		X.XX:	±0.1		sca									MISMATING			
						dr	EVIN	I ZH	ZHONG		914	_			dwo	j no			s	heet	: 1 (	of 1	size	
						engr	EVIN	I ZH	ONG	051914 051914		FCj		, Ī,		NBxxA0x200J0G							١,,	
						chr	HAN	KE F	ENG						INDXXAUXZUUJUU							Α4		
						appd	St	łI JU	N	051	051914		<i>-</i>		type					CUSTOMER Dr			wing	
she	et	revi	sion	Α																				
linde	ex	she	et l	1																				



1

PDS: Rev :A 3

STATUS:Released

В

Α

2